
# Secure Communication Concepts Explained Simply



A concise, self-teachable training course for people who want to understand the concepts of secure communications but don't need to know the details.

#### **Copyright License**

Copyright © 2008 Ciaran McHale

Permission is hereby granted, free of charge, to any person obtaining a copy of this training course and associated documentation files (the "Training Course"), to deal in the Training Course without restriction, including without limitation the rights to use, copy, modify, merge, publish, distribute, sublicense, and/or sell copies of the Training Course, and to permit persons to whom the Training Course is furnished to do so, subject to the following conditions:

The above copyright notice and this permission notice shall be included in all copies or substantial portions of the Training Course.

THE TRAINING COURSE IS PROVIDED "AS IS", WITHOUT WARRANTY OF ANY KIND, EXPRESS OR IMPLIED, INCLUDING BUT NOT LIMITED TO THE WARRANTIES OF MERCHANTABILITY, FITNESS FOR A PARTICULAR PURPOSE AND NONINFRINGEMENT. IN NO EVENT SHALL THE AUTHORS OR COPYRIGHT HOLDERS BE LIABLE FOR ANY CLAIM, DAMAGES OR OTHER LIABILITY, WHETHER IN AN ACTION OF CONTRACT, TORT OR OTHERWISE, ARISING FROM, OUT OF OR IN CONNECTION WITH THE TRAINING COURSE OR THE USE OR OTHER DEALINGS IN THE TRAINING COURSE.

#### **About the Author**

Ciaran McHale has a Ph.D. in computer science from Trinity College Dublin. He has been working for IONA Technologies (www.iona.com) since 1995, where he is a principal consultant. His primary talent is the ability to digest complex ideas and reexplain them in simpler ways. He applies this talent to subjects that stir his passion, such as multi-threading, distributed middleware, code generation, configuration-file parsers, and writing training courses. You can find details of some of his work at his personal web site: www.CiaranMcHale.com. You can email him at Ciaran@CiaranMcHale.com.

#### **Table of Contents**

1. Purpose of this Course

#### Part I — Cryptography

- 2. Introduction to Cryptographic Terminology
- 3. Symmetric and Asymmetric Ciphers
- 4. Goals of Secure Communication
- 5. SSL and TLS
- 6. Miscellaneous Terminology


#### Part II — Access Control List

7. Access Control List (ACL)

#### Part III — LDAP

- 8. Introduction to LDAP
- 9. Organization of Data in LDAP

#### **Purpose of this Course**



### CiaranMcHale.com Complexity explained simply

1

#### License

Copyright © 2008 Ciaran McHale.

Permission is hereby granted, free of charge, to any person obtaining a copy of this training course and associated documentation files (the "Training Course"), to deal in the Training Course without restriction, including without limitation the rights to use, copy, modify, merge, publish, distribute, sublicense, and/or sell copies of the Training Course, and to permit persons to whom the Training Course is furnished to do so, subject to the following conditions:

The above copyright notice and this permission notice shall be included in all copies or substantial portions of the Training Course.

THE TRAINING COURSE IS PROVIDED "AS IS", WITHOUT WARRANTY OF ANY KIND, EXPRESS OR IMPLIED, INCLUDING BUT NOT LIMITED TO THE WARRANTIES OF MERCHANTABILITY, FITNESS FOR A PARTICULAR PURPOSE AND NONINFRINGEMENT. IN NO EVENT SHALL THE AUTHORS OR COPYRIGHT HOLDERS BE LIABLE FOR ANY CLAIM, DAMAGES OR OTHER LIABILITY, WHETHER IN AN ACTION OF CONTRACT, TORT OR OTHERWISE, ARISING FROM, OUT OF OR IN CONNECTION WITH THE TRAINING COURSE OR THE USE OR OTHER DEALINGS IN THE TRAINING COURSE.

#### Purpose of this course

- Secure communications is becoming more common in computer systems
  - Between web browsers and websites
  - In distributed middleware (remote procedure call, CORBA, web services, ...)
- Some people just want to learn "System X":
  - But System X provides support for secure communications
  - So they need to learn enough about secure communications to be able to configure and administer System X
- This training course:
  - Is aimed at such people
  - Explains the concepts (but not the details) of secure communications
  - Is relatively short (just a few hours of material)

Purpose of this Course

3

# Part I Cryptography

# Introduction to Cryptographic Terminology



#### CiaranMcHale.com

Complexity explained simply

1

#### License

Copyright © 2008 Ciaran McHale.

Permission is hereby granted, free of charge, to any person obtaining a copy of this training course and associated documentation files (the "Training Course"), to deal in the Training Course without restriction, including without limitation the rights to use, copy, modify, merge, publish, distribute, sublicense, and/or sell copies of the Training Course, and to permit persons to whom the Training Course is furnished to do so, subject to the following conditions:

The above copyright notice and this permission notice shall be included in all copies or substantial portions of the Training Course.

THE TRAINING COURSE IS PROVIDED "AS IS", WITHOUT WARRANTY OF ANY KIND, EXPRESS OR IMPLIED, INCLUDING BUT NOT LIMITED TO THE WARRANTIES OF MERCHANTABILITY, FITNESS FOR A PARTICULAR PURPOSE AND NONINFRINGEMENT. IN NO EVENT SHALL THE AUTHORS OR COPYRIGHT HOLDERS BE LIABLE FOR ANY CLAIM, DAMAGES OR OTHER LIABILITY, WHETHER IN AN ACTION OF CONTRACT, TORT OR OTHERWISE, ARISING FROM, OUT OF OR IN CONNECTION WITH THE TRAINING COURSE OR THE USE OR OTHER DEALINGS IN THE TRAINING COURSE.

#### Cryptography

- The term *cryptography* has two parts: *crypt* and *-graphy*
- The word *crypt* comes from the Greek word *kryptos* 
  - Means hidden or covered
  - A crypt is an underground burial place or a secret meeting place
  - The word *cryptic* means "difficult to understand", that is, a "hidden meaning"
- The *-graphy* suffix denotes a process or science for drawing, writing, representing, describing and so on
  - Biography, choreography, geography, photography, typography, ...
- So, cryptography is the science of hidden writing
  - To encrypt: to turn a plaintext message into a hidden message
  - To decrypt: to turn a hidden message back into a plaintext message

Introduction to Cryptographic Terminology

3

#### Cipher

- The Arabic number system had some important innovations:
  - Arithmetic is much simpler than arithmetic with Roman numbers
  - The concept of zero (sifr in Arabic) has two meanings:
    - It denotes "nothing"
    - It denotes an order of magnitude (10, 100, 1000, ...)
- Initially, Europeans were confused by the concept of zero:
  - So *cipher* (*sifr*) was used to refer to something that was a mystery
  - The word cipher evolved to mean the deliberate hiding of meaning
- So, cipher and cryptography are almost synonyms
  - To encipher means to encrypt
  - To decipher means to decrypt

#### Cipher (cont')

- A cipher is an algorithm that enciphers and deciphers text
  - Many ciphers take a secret key that controls the algorithm
- Example of a (very simple to break) cipher:
  - Algorithm is: rotate each letter "N" places
  - "N" is the secret key
    - If "N" is 1 then A  $\rightarrow$  B, B  $\rightarrow$  C, ..., Y  $\rightarrow$  Z, Z  $\rightarrow$  A
    - If "N" is 2 then A  $\rightarrow$  C, B  $\rightarrow$  D, ..., Y  $\rightarrow$  A, Z  $\rightarrow$  B
- Knowing the cipher is not enough to decode a message
  - You also need to know the key that was used to encode the message

Introduction to Cryptographic Terminology

5

#### Plaintext and ciphertext

- The term *plaintext* means a readable message:
  - The message does not have to be text-based
  - It might be a graphic file or an audio file instead
- Conversely, ciphertext means an encrypted message

#### **Security though obscurity**

- Security through obscurity:
  - Develop your own cipher (probably with a hardcoded key)
  - Nobody else knows your cipher's algorithm (so it is obscure)
  - You mistakenly think your secrets are safe
- The flaw in is that there are always people smarter than you
  - Smarter people are likely to find flaws in your cipher
  - So they can decode all your secret messages

Introduction to Cryptographic Terminology

7

#### Well known ciphers

There is a better approach...

- When somebody invents a cipher, he publishes the details:
  - Mathematicians around the world test the cipher for flaws
  - If no flaws can be found then everybody has confidence in the cipher
- A strong (that is, good) cipher can be broken only by trying every single possible key value
  - If there, say, 10<sup>70</sup> possible keys then this approach might take thousands of years of computer time
- All you need to do is:
  - Pick a key (at random) to use with the cipher
  - Keep the key secret

#### What about Moore's Law?

- In 1965, Gordon Moore (co-founder of Intel) made an observation:
  - Advances in technology mean you can put twice as many transistors onto a chip every 18 months
  - This observation has remained true for over 40 years
- Doubling the transistors usually means doubling the computational power
  - In 15 years time, computers will be 1000 faster than they are today
  - A cipher that takes 1000 years to crack today will take only one year to crack in 15 years' time
- There is no need to panic, because:
  - Most of today's secret messages will be worthless in 15 years' time (so it will not be worthwhile for somebody to crack them)
  - Better ciphers will be developed within 15 years

Introduction to Cryptographic Terminology

9

#### **Key length**

- Many ciphers consist of:
  - A well known algorithm, and...
  - A key (a number used to prime the algorithm)
- Example of an easy-to-break cipher:
  - Algorithm: rotate each letter "N" places
  - Key: a value in the range 1 to 26
- Key length is the number of bits used to represent a key
  - For example, a key length of 128 implies (at most) 2128 possible values
  - A value in the range 1 to 26 can be represented in 5 bits (2<sup>5</sup> is 32)
- There is a tradeoff. Longer keys:
  - Make the cipher more secure with only a little extra overhead (which is good)
  - Require more storage space and transmission bandwidth (which is bad)

#### **Key length (cont')**

- Some countries impose legal restrictions on key lengths
  - The term "export cipher" refers to a cipher used with a short key
- The intention is as follows:
  - Strong encryption can be used by the military
  - We do not want to allow strong encryption technologies to be used by foreign militaries (possible enemies)
  - So, we allow only weaker encryption to be exported
- Export restrictions on encryption make international e-commerce more difficult

Introduction to Cryptographic Terminology

11

#### Misplaced concern about public ciphers

- "Won't mathematicians working for the <such-and-such> government keep silent about flaws so they can decode your secret messages?"
- No, because:
  - A flaw is likely to be spotted by several people in different countries
    - So keeping silent about flaws just lets somebody else get the credit
  - E-commerce (which is *huge*) cannot work without reliable ciphers
    - E-commerce is not just buying books from Amazon
    - It is also online banking
    - And stock trading
    - And business-to-business transactions
  - E-commerce is driving advances in cryptography much more than the <such-and-such> government's attempts at spying

#### **Checksums**

- When data is being transmitted, it might become corrupted
  - For example, there might be noise on the transmission line
- A checksum is a way to detect accidental corruption. Example algorithm:

```
int calculateChecksum(char* data, int size)
{
   int result = 0;
   for (int i = 0; i < size; i++) {
      result += (unsigned int)data[i];
   }
   return result;
}</pre>
```

- Sender transmits data plus the checksum value
  - Receiver calculates checksum value for received data
  - Compares this to the transmitted checksum

Introduction to Cryptographic Terminology

13

#### **Message Authentication Code (MAC)**

- A checksum is not infallible, but it is a useful check
- A checksum can guard against accidental corruption
  - But is too simplistic to guard against deliberate corruption
- A message authentication code (MAC) is a kind of checksum:
  - The checksum value is encoded in, say, 20 bytes instead of just 4
  - And it is encrypted
  - These properties make a MAC unfeasibly difficult to deliberately fake
- A MAC is one of several ingredients used to ensure secure communication:
  - A cipher ensures nobody else can understand a secret message
  - A MAC ensures nobody can modify a secret message


#### 8. Summary

15

#### **Summary**

- This chapter has introduced some basic terminology:
  - Cryptography, cipher
  - Encrypt = encipher; decrypt = decipher
  - Plaintext and ciphertext
  - Key length
  - Message authentication code (MAC) is an encrypted checksum
    - Used to detect tampering of messages
- Also explained:
  - Why security through obscurity is a bad idea
  - Well known ciphers tested by mathematicians worldwide are better
  - Lots of people can rely on the same cipher; but they use different (secret) keys

#### Symmetric and Asymmetric Ciphers



## CiaranMcHale.com Complexity explained simply

1

#### License

Copyright © 2008 Ciaran McHale.

Permission is hereby granted, free of charge, to any person obtaining a copy of this training course and associated documentation files (the "Training Course"), to deal in the Training Course without restriction, including without limitation the rights to use, copy, modify, merge, publish, distribute, sublicense, and/or sell copies of the Training Course, and to permit persons to whom the Training Course is furnished to do so, subject to the following conditions:

The above copyright notice and this permission notice shall be included in all copies or substantial portions of the Training Course.

THE TRAINING COURSE IS PROVIDED "AS IS", WITHOUT WARRANTY OF ANY KIND, EXPRESS OR IMPLIED, INCLUDING BUT NOT LIMITED TO THE WARRANTIES OF MERCHANTABILITY, FITNESS FOR A PARTICULAR PURPOSE AND NONINFRINGEMENT. IN NO EVENT SHALL THE AUTHORS OR COPYRIGHT HOLDERS BE LIABLE FOR ANY CLAIM, DAMAGES OR OTHER LIABILITY, WHETHER IN AN ACTION OF CONTRACT, TORT OR OTHERWISE, ARISING FROM, OUT OF OR IN CONNECTION WITH THE TRAINING COURSE OR THE USE OR OTHER DEALINGS IN THE TRAINING COURSE.

1. Symmetric Ciphers

3

#### Symmetric ciphers

- A symmetric cipher is one in which you can:
  - Encrypt a plaintext message with a secret key
  - Decrypt a ciphertext message with the same secret key
- Encrypting a message twice produces the original message
- There are good symmetric ciphers that:
  - Are fast, that is, require an acceptable amount of CPU time to encrypt/decrypt
  - Are strong, that is, take thousands of years to crack
  - Are useful for encrypting files on your computer (you are the only person who needs to know the secret key)

#### **Limitations of symmetric ciphers**

- Symmetric ciphers have a significant limitation:
  - Makes them unsuitable for communication with people in remote locations
- How can you negotiate a secret key with the remote party?
  - A telephone call containing the secret key might be intercepted
  - Same for postal mail or email messages that contain a secret key
  - Sending the secret key through a courier means you have to trust the courier. Could he be bribed?
- You have to keep track of multiple secret keys:
  - One secret key for messages to Alice
  - A different secret key for messages to Bob. And so on...
  - In general, a group of N people needs O(N2) secret keys
- Asymmetric ciphers addresses this limitation

Symmetric and Asymmetric Ciphers

5

#### 2. Asymmetric Ciphers

#### Asymmetric ciphers and public key cryptography

- Symmetric ciphers were used for thousands of years
  - In the 1970s, Ralph Merkle developed an asymmetric cipher
  - See www.merkle.com for his PhD thesis (of historical interest)
  - Since then, several better asymmetric ciphers have been developed
- An asymmetric cipher uses two keys:
  - A message encrypted with key1 can be decrypted only with key2
  - A message encrypted with key2 can be decrypted only with key1
- Knowing one key does not help you guess the other key
- Public key cryptography is another name for asymmetric ciphers
  - One key is called the *public key*
  - The other is called the *private key*

Symmetric and Asymmetric Ciphers

7

#### Uses for public key cryptography

- I put my public key on, say, my business card or website
- Use 1:
  - To securely send me a message, encrypt it with my public key
  - Only I can decrypt the message (with my private key)
- Use 2:
  - I make some (compiled) software available from my website
  - I make a checksum of the software files and encrypt the checksum with my private key (this is called *signing*)
  - You download the software and the signed checksum
  - To verify that the software comes from me (rather than a hacker):
    - You calculate a checksum for the software you downloaded
    - You use my public key to decode my checksum, and compare it to your checksum
    - If the checksums match then you know the software is genuine

#### Combining symmetric and asymmetric ciphers

- A serious limitation of asymmetric ciphers:
  - They can use 100–1000 times more CPU time than symmetric ciphers
- Solution: use a two-step approach for remote communication:
  - Use an asymmetric cipher to securely communicate a private key for use with a symmetric cipher
  - Then switch over to using the symmetric cipher with the agreed-upon private key
- SSL uses a (more elaborate) two-step approach:
  - Initial handshaking is slow due to use of an asymmetric cipher
  - Then communication gets much faster due to use of a symmetric cipher

Symmetric and Asymmetric Ciphers

9

#### Securely storing the private key

- I can advertise my public key widely. However...
- I *must* keep my private key private
  - Otherwise, somebody else could pretend to be me
- Advice for storing your private key:
  - Store it in a file on your computer
  - Ensure nobody else can read the file:
    - Example: UNIX file permissions
    - Always lock your computer when you leave your office
    - Be careful who has access to backup disks of your computer
  - Also, encrypt the private key using a *pass phrase* (password) known only to you as the encryption key

#### A limitation of asymmetric ciphers

- Anyone can create a public-private key pair
  - You just need to run a software utility to create the key pair
  - There are proprietary and open-source utilities, such as OpenSSL
- This creates a problem:
  - A public key enables you to securely communicate with whoever has the corresponding private key
  - The person with the private key *claims* to be, say, Amazon.com
  - How can you be sure?
- The solution is called a *certificate authority* (CA)

Symmetric and Asymmetric Ciphers

11

3. Certificate Authority (CA)

#### **Driving license authority**

- Scenario: you want a driving license to use as a form of identification
  - You go to the driving license authority (DLA) building
  - You must prove your identity to the DLA
    - You might use your passport, recent utility bills, and so on
  - The DLA gives you a (difficult-to-forge) driving license document
    - Laminated card containing your photograph, age, height, eye color
    - Start and end validity dates
    - Also contains the DLA logo
- A driving license works as a form of identification because:
  - People can verify that details on the driving license match you
  - Lots of people trust the DLA (can't be bribed to give out fake ids)
- A certificate authority (CA) serves a role similar to a DLA

Symmetric and Asymmetric Ciphers

13

#### **Certificate Authority**

- Scenario: you want people to have faith in your public-private key pair, so you can use it as a form of identification
  - You create a public-private key pair yourself
    - This is called a *certificate signing request* (CSR)
  - You go to a certificate authority (CA) building
  - You must prove your identity to the CA:
    - Passport, driving license, recent utility bills, and so on
  - The CA gives you an X509 certificate (a particular standard)
    - In other words, the CA signs your CSR
  - The certificate specifies:
    - Your public key
    - Your details (name, website address, ...)
    - Name of the CA

The purpose of a certificate is to securely associate your details with your public key

- A checksum for the certificate, signed by the CA's private key
- Start and end validity dates

#### **Certificate Authority (cont')**

- An X509 certificate works as a form of identification because:
  - Lots of software use a library to recognize (check) X509 certificates
  - Software is bundled with copies of public keys for popular CAs
     → the software can verify the signed checksum on the certificate
  - Lots of people trust the CA (can't be bribed to give out fake certificates)
- Example: online shopping with your web browser:
  - When you click on the *Pay Now* button, your browser visits a web page starting with https:// (the "s" denotes a secure web page)
  - The web browser downloads the website's X509 certificate
  - The web browser checks:
    - Has the certificate been signed by a CA trusted by the web browser?
    - Is the name of the website contained in the certificate's details?
  - If the checks are okay then you know the website is not an imposter

Symmetric and Asymmetric Ciphers

15

#### **Practical details of CAs**

- How do you know you can you trust a CA?
  - You just have to trust them
  - Just like you have to trust the driving license authority
  - A CA "self signs" its own X509 certificate
- Can anyone set themselves up as a CA?
  - Yes, but it might take a lot of effort to convince web browser companies to bundle your public key in their products
  - Users can import extra CA certificates into their browser (but this is "too much bother" for most users)
- It is common for an organization to have its own *internal* CA:
  - Saves money: don't have to pay an external CA for certificates
  - The internal CA may not be trusted outside of the organization, but that is not a problem for internally-deployed applications

#### 4. Summary

17

#### **Summary**

- Symmetric ciphers are fast, but have some limitations:
  - Difficult to securely agree on a secret key with a remote party
  - You need a separate secret key for each person you communicate with
- Asymmetric ciphers are slow but:
  - Enable secure communication without prior agreement of a secret key
  - Make it possible to electronically "sign" a document to prove it came from you
- SSL:
  - Uses an asymmetric cipher initially to agree on a secret key
  - Then switches over to a symmetric cipher (for speed)


#### **Summary (cont')**

- X509 is a standard for a security certificate
  - A form of identification, just like a driving license or passport
  - The certificate contains a *public key*, so people can send you messages securely
  - You keep the corresponding *private key* a secret
  - The certificate is signed by a certificate authority
- A certificate authority (CA) is a trusted organization that can sign your X509 certificate
  - There are well known CAs that are trusted worldwide
  - An organization can have its own CA for internally-deployed applications

Symmetric and Asymmetric Ciphers

19

#### **Goals of Secure Communication**



# CiaranMcHale.com Complexity explained simply

1

#### License

Copyright © 2008 Ciaran McHale.

Permission is hereby granted, free of charge, to any person obtaining a copy of this training course and associated documentation files (the "Training Course"), to deal in the Training Course without restriction, including without limitation the rights to use, copy, modify, merge, publish, distribute, sublicense, and/or sell copies of the Training Course, and to permit persons to whom the Training Course is furnished to do so, subject to the following conditions:

The above copyright notice and this permission notice shall be included in all copies or substantial portions of the Training Course.

THE TRAINING COURSE IS PROVIDED "AS IS", WITHOUT WARRANTY OF ANY KIND, EXPRESS OR IMPLIED, INCLUDING BUT NOT LIMITED TO THE WARRANTIES OF MERCHANTABILITY, FITNESS FOR A PARTICULAR PURPOSE AND NONINFRINGEMENT. IN NO EVENT SHALL THE AUTHORS OR COPYRIGHT HOLDERS BE LIABLE FOR ANY CLAIM, DAMAGES OR OTHER LIABILITY, WHETHER IN AN ACTION OF CONTRACT, TORT OR OTHERWISE, ARISING FROM, OUT OF OR IN CONNECTION WITH THE TRAINING COURSE OR THE USE OR OTHER DEALINGS IN THE TRAINING COURSE.

#### Goals of cryptographic communication

There are several goals of cipher-based communication...

- Confidentiality
  - This is provided by using a strong cipher and secret key
- Authentication
  - This is provided by the use of digital certificates, such as X509
- Integrity (also known as message authentication)
  - This is provided by a MAC (message authentication code)
- Non-repudiation (discussed on the next slide)

Goals of Secure Communication

3

#### Goals of cryptographic communication (cont')

- Non-repudiation
  - Repudiate means to deny, disown or reject as untrue.
  - *Non-repudiation* means the ability to prove whether or not somebody sent a message
- Example of the need for non-repudiation:
  - An investor thinks the IBM share price will drop
  - He tells his stockbroker to sell his IBM shares
  - Soon afterwards, IBM shares increase in value
  - The investor pretends he never told his stockbroker to sell his shares
  - The stockbroker uses non-repudiation to prove the investor is lying

#### **Authorization**

- Authorization is an important goal in security
- However, authorization is distinct from cryptography:
  - It is *not* provided by cryptography
  - However, authorization does rely upon authentication

Goals of Secure Communication

5

#### SSL and TLS



# CiaranMcHale.com Complexity explained simply

1

#### License

Copyright © 2008 Ciaran McHale.

Permission is hereby granted, free of charge, to any person obtaining a copy of this training course and associated documentation files (the "Training Course"), to deal in the Training Course without restriction, including without limitation the rights to use, copy, modify, merge, publish, distribute, sublicense, and/or sell copies of the Training Course, and to permit persons to whom the Training Course is furnished to do so, subject to the following conditions:

The above copyright notice and this permission notice shall be included in all copies or substantial portions of the Training Course.

THE TRAINING COURSE IS PROVIDED "AS IS", WITHOUT WARRANTY OF ANY KIND, EXPRESS OR IMPLIED, INCLUDING BUT NOT LIMITED TO THE WARRANTIES OF MERCHANTABILITY, FITNESS FOR A PARTICULAR PURPOSE AND NONINFRINGEMENT. IN NO EVENT SHALL THE AUTHORS OR COPYRIGHT HOLDERS BE LIABLE FOR ANY CLAIM, DAMAGES OR OTHER LIABILITY, WHETHER IN AN ACTION OF CONTRACT, TORT OR OTHERWISE, ARISING FROM, OUT OF OR IN CONNECTION WITH THE TRAINING COURSE OR THE USE OR OTHER DEALINGS IN THE TRAINING COURSE.

#### What are SSL and TLS?

- In 1994, the world wide web was new and immature:
  - Web browsers and web servers sent only plaintext messages
  - Unsafe to use your credit-card to buy something from a website
- Netscape designed SSL to provide encrypted communication for the web
  - SSL stands for secure sockets layer
  - Netscape had a patent for SSL, but made SSL open
- SSL matured quickly with the help of the web community:
  - In 1995, SSL 3.0 was released
  - In 1996, Netscape handed over responsibility for SSL to the IETF
    - IETF = Internet Engineering Task Force
    - IEFT is an international standards organization
    - IETF renamed the next version of SSL to TLS 1.0
  - You can think of TLS 1.0 as being SSL 3.1

SSL and TLS 3

#### An extra layer in the protocol stack

- An application-level protocol normally talks directly to TCP/IP
- SSL was designed so:
  - It could be used with HTTP (an application-level protocol)
  - It could be used with other application-level protocols too
- For example:
  - CORBA is a remote procedure call (RPC) mechanism
  - The insecure CORBA protocol is called IIOP
  - The secure CORBA protocol is called IIOP/TLS

#### Simplified overview of SSL/TLS

#### Recall:

- Symmetric ciphers:
  - Are fast
  - But how do the two parties *securely* agree on a secret key?
- Asymmetric ciphers have the opposite properties:
  - Are 100–1000 times slower than symmetric ciphers
  - Can safely exchange public keys, even if other people overhear
- Slightly simplified explanation of how SSL works:
  - SSL uses both symmetric and asymmetric ciphers
  - Uses an asymmetric cipher to securely communicate a private key for use with a symmetric cipher
  - Then switches over to using the symmetric cipher with the agreed-upon private key

SSL and TLS 5

#### Simplified overview of SSL/TLS (cont')

- Actually, SSL uses six secret keys rather than just one:
  - Three are for client-generated messages
  - And three are for server-generated messages
  - The use of multiple keys makes life even harder for hackers
- Each group of three secret keys consists of:
  - A key used by the encryption cipher
  - A key used by the MAC cipher
  - A key used to initialize the encryption cipher

#### SSL/TLS supports many ciphers


- SSL/TLS uses one of each of the following:
  - A symmetric cipher
  - An asymmetric cipher
  - A MAC cipher
- But there are many competing ciphers in each category
  - Which one should be used?
- During the initial SSL/TLS handshaking:
  - Client sends a list of ciphers it understands to the server
  - The server picks one from each category and notifies client of its choice
- Benefits:
  - SSL/TLS can adapt whenever better ciphers are developed in the future
  - SSL/TLS can adapt to legal restrictions on ciphers in some countries

SSL and TLS 7

#### **Summary**

- TLS is the new name for SSL
  - TLS 1.0 = SSL 3.1
- SSL was first used to secure communication via HTTP
  - But can be used to secure other protocols
- SSL uses both symmetric and asymmetric ciphers:
  - Uses an asymmetric cipher to securely communicate a private key for use with a symmetric cipher
  - Then switches over to using the symmetric cipher with agreed-upon private keys
- SSL is *not* hardcoded to use a particular set of
  - Client and server negotiate on which set of ciphers to use
  - SSL can evolve to support newer, better ciphers when they are developed

#### **Miscellaneous Terminology**



# CiaranMcHale.com Complexity explained simply

1

#### License

Copyright © 2008 Ciaran McHale.

Permission is hereby granted, free of charge, to any person obtaining a copy of this training course and associated documentation files (the "Training Course"), to deal in the Training Course without restriction, including without limitation the rights to use, copy, modify, merge, publish, distribute, sublicense, and/or sell copies of the Training Course, and to permit persons to whom the Training Course is furnished to do so, subject to the following conditions:

The above copyright notice and this permission notice shall be included in all copies or substantial portions of the Training Course.

THE TRAINING COURSE IS PROVIDED "AS IS", WITHOUT WARRANTY OF ANY KIND, EXPRESS OR IMPLIED, INCLUDING BUT NOT LIMITED TO THE WARRANTIES OF MERCHANTABILITY, FITNESS FOR A PARTICULAR PURPOSE AND NONINFRINGEMENT. IN NO EVENT SHALL THE AUTHORS OR COPYRIGHT HOLDERS BE LIABLE FOR ANY CLAIM, DAMAGES OR OTHER LIABILITY, WHETHER IN AN ACTION OF CONTRACT, TORT OR OTHERWISE, ARISING FROM, OUT OF OR IN CONNECTION WITH THE TRAINING COURSE OR THE USE OR OTHER DEALINGS IN THE TRAINING COURSE.

#### **Commonly used names**

- Some names often appear in books and articles about cryptography
- Alice and Bob are two people who want to communicate securely
- Black hat wants to intercept and decode or modify messages sent between Alice and Bob
- The term *black hat* comes from old cowboy movies:
  - By convention, the hero wore a white hat
  - And the villain wore a black hat
- The term *white hat* refers to somebody who fixes security loopholes in computer systems

Miscellaneous Terminology

3

#### **Principal and credentials**

- Principal is an identity
  - Think of it as being a username
- Credentials is the data that prove the principal (identity)
  - This might be a password (to go with the username) or an X509 certificate
- Human analogy:
  - "I am Dr. John Smith" (that is my principal)
  - "Here is my passport (or driving license)" to prove I am who I say I am (my *credentials*)
  - "Here is my license to practice medicine" to prove that I am a doctor (another set of *credentials*)

#### PK, PKI and IETF

- Recall:
  - Public and private key cipher is another name for asymmetric cipher
  - Public and private key is often abbreviated to public key
- PK is an acronym for public key
- PKI is an acronym for public key infrastructure
  - Supporting infrastructure required to use public keys
  - It consists of:
    - Certificate authority (CA) software
    - Procedures used verify a user's identity so the CA is willing to sign the user's certificate
- *IETF* is an acronym for the *Internet Engineering Task Force* 
  - An organization that defines standards for Internet-related technologies

Miscellaneous Terminology

5

### RSA, VeriSign and PKCS

- RSA is a public-key encryption algorithm
  - Its name is an acronym of the surnames of its inventors (Ron Rivest, Adi Shamir and Leonard Adleman)
  - It was invented in 1977 and is still widely used today
- RSA Security was a company set up to promote and exploit cryptographic technologies (including RSA)
  - RSA is now owned by EMC Corporation
- PKCS is an acronym for public key cryptographic standards
  - A collection of (pseudo-)standards defined by a RSA Security
  - Not officially standards, because they are defined by a company
  - However, several have been adopted by formal standards organizations
- VeriSign was a spin-off company from RSA Security
  - It is the largest certificate authority for the Internet

#### Some well-known ciphers used in SSL and TLS

- Asymmetric ciphers:
  - RSA, Diffie-Hellman, DSA, SRP, PSK
- Symmetric ciphers:
  - RC2, DES, IDEA (used only in old versions of SSL)
  - RC4, Triple DES, AES (also called Rijndael), Camellia
- Cryptographic hash functions:
  - MD2, MD4 (used only in old versions of SSL)
  - MD5, SHA-1
- An SSL cipher suite consists of:
  - One asymmetric cipher, plus
  - One symmetric cipher, plus
  - One cryptographic hash function

It is negotiated during the initial SSL handshaking

Miscellaneous Terminology


7

#### Some other standards

- PKCS#11 is an API used to obtain cryptographic tokens from hardware
  - For example, from a smart card
- PKCS#12 (".p12") is a file format:
  - Used to store private keys with accompanying public key certificates
  - The file is encrypted for security
  - Used widely
- Privacy Enhanced MAIL (PEM)
  - An IETF proposed standard for using public key cryptography in email
  - Not widely deployed
  - PEM (".pem" file extension) is used by OpenSSL
  - OpenSSL can convert between ".pem" and ".p12" file formats

# Part II Access Control List

# **Access Control List (ACL)**



# CiaranMcHale.com Complexity explained simply

1

#### License

Copyright © 2008 Ciaran McHale.

Permission is hereby granted, free of charge, to any person obtaining a copy of this training course and associated documentation files (the "Training Course"), to deal in the Training Course without restriction, including without limitation the rights to use, copy, modify, merge, publish, distribute, sublicense, and/or sell copies of the Training Course, and to permit persons to whom the Training Course is furnished to do so, subject to the following conditions:

The above copyright notice and this permission notice shall be included in all copies or substantial portions of the Training Course.

THE TRAINING COURSE IS PROVIDED "AS IS", WITHOUT WARRANTY OF ANY KIND, EXPRESS OR IMPLIED, INCLUDING BUT NOT LIMITED TO THE WARRANTIES OF MERCHANTABILITY, FITNESS FOR A PARTICULAR PURPOSE AND NONINFRINGEMENT. IN NO EVENT SHALL THE AUTHORS OR COPYRIGHT HOLDERS BE LIABLE FOR ANY CLAIM, DAMAGES OR OTHER LIABILITY, WHETHER IN AN ACTION OF CONTRACT, TORT OR OTHERWISE, ARISING FROM, OUT OF OR IN CONNECTION WITH THE TRAINING COURSE OR THE USE OR OTHER DEALINGS IN THE TRAINING COURSE.

#### **Access control list**

- An access control list (ACL) is an authorization mechanism
  - Specifies what access permissions different users have for a resource
  - Examples of resources: a file, a printer, operations on an object in a server application
- Many systems provide ACLs, but the mechanisms vary
- Example using a pseudo-code syntax for an RPC system:

```
user Fred can execute:
    SessionManager.login
    SessionManager.logout
    Session.*

user Mary can execute:
...

<interface>.<operation>
    "*" matches all operation names
```

Access Control List (ACL)

3

#### Role-based access control

- Problem: some systems have thousands of users:
  - Tedious and error prone to specify ACLs for each user individually
- Solution: role-based access control (RBAC):
  - Assign each user to one or more roles
  - Then write ACLs in terms of roles rather than individual users
- Example using a pseudo-code syntax for an RPC system:

```
user Fred belongs to employee, manager; user Mary belongs to employee; user Sam belongs to customer; ... role employee can execute: ... role manager can execute: ...
```

### Role-based access control (cont')

- Benefit of role-based access control:
  - There may be thousands or even millions of users
  - But usually only a very small number of roles
  - So ACL maintenance is easy

Access Control List (ACL)

5

# Prerequisites for authorization

- A prerequisite for access control lists (or any other authorization mechanism) is authorization
  - No point in specifying what user Fred can do if we cannot verify whether or not a user is Fred
- Question: can a system provide authentication without (the overhead of) secure communications (such as SSL/TLS)?
- Answer:
  - Probably not, because...
  - Authentication is often done via username and password
  - If usernames and passwords are transmitted without encryption then a hacker can easily capture them

## **Summary**


- Access control lists (ACLs) are widely used for authorization
- Can be tedious to specify an ACL for each of 1000's of users
  - Better to map many users to a small number of roles
  - Then define ACLs for the roles
  - This is called role-based access control (RBAC)
- Authentication is a prerequisite for authorization
  - And encryption is a prerequisite for authentication (so people cannot snoop on usernames and passwords)

Access Control List (ACL)

7

# Part III LDAP

#### Introduction to LDAP



# CiaranMcHale.com Complexity explained simply

1

#### License

Copyright © 2008 Ciaran McHale.

Permission is hereby granted, free of charge, to any person obtaining a copy of this training course and associated documentation files (the "Training Course"), to deal in the Training Course without restriction, including without limitation the rights to use, copy, modify, merge, publish, distribute, sublicense, and/or sell copies of the Training Course, and to permit persons to whom the Training Course is furnished to do so, subject to the following conditions:

The above copyright notice and this permission notice shall be included in all copies or substantial portions of the Training Course.

THE TRAINING COURSE IS PROVIDED "AS IS", WITHOUT WARRANTY OF ANY KIND, EXPRESS OR IMPLIED, INCLUDING BUT NOT LIMITED TO THE WARRANTIES OF MERCHANTABILITY, FITNESS FOR A PARTICULAR PURPOSE AND NONINFRINGEMENT. IN NO EVENT SHALL THE AUTHORS OR COPYRIGHT HOLDERS BE LIABLE FOR ANY CLAIM, DAMAGES OR OTHER LIABILITY, WHETHER IN AN ACTION OF CONTRACT, TORT OR OTHERWISE, ARISING FROM, OUT OF OR IN CONNECTION WITH THE TRAINING COURSE OR THE USE OR OTHER DEALINGS IN THE TRAINING COURSE.

#### What is LDAP?

- LDAP = Lightweight Directory Access Protocol
  - Let's look at each of those words
- A *directory* is a collection of information you can look up to find a person, organization, ...
- You have probably encountered many directories:
  - A "telephone directory" book
  - A "directory enquiries" telephone service
  - A directory of sports clubs, embassies, local businesses, ...
- UNIX uses the term directory in the same way that Windows uses the term folder
  - Enables you to look up a file by its name

LDAP 3

## What is LDAP? (cont')

- LDAP is *lightweight* in comparison to its predecessor (the X.500 directory service)
  - Implemented on top of TCP/IP rather than with the 7-layer OSI stack
  - Omits many operations that were rarely used in X.500
- LDAP is a *protocol*, that is, a specification for how clients communicate with servers
  - You can implement LDAP clients and servers in many programming languages and on many operating systems
- So, LDAP is a lightweight protocol that enables clients to access directory services.

#### Relevance of LDAP to security

- Some knowledge of LDAP is useful when working with secure communications
- An X509 certificate contains a distinguished name
  - This term comes from LDAP
- Some organizations use LDAP to centralize:
  - Usernames and passwords
  - Public key certificates
  - User → role mappings (for access control lists)

LDAP 5

# Typical use of LDAP

- Multi-user systems require access to directory information:
  - Operating system: usernames and passwords, user-specific information (home directory, default shell, ...)
  - Mail client: usernames and passwords, email addresses
  - Wiki
  - Bug-tracking application
- It is error-prone to update a user's details if each system has its own directory service
- If each system can act as an LDAP client then:
  - You can centralize directory information → easier administration
  - Applications can use LDAP to:
    - Check login details
    - Perform auto-completion of, say, names or email addresses
    - Retrieve user → role mappings for access control lists

## Typical use of LDAP (cont')

- LDAP is of limited benefit if you have just one multi-user system
  - The multi-user system might provide its own built-in directory service that is easier to use
- Benefits of LDAP grow quickly as an organization gets several multi-user systems
  - As already discussed, LDAP offers centralized administration
  - LDAP also offers replication and federation (splitting a directory's contents over several, inter-connected LDAP servers)
- Because of this:
  - People with a standalone computer, for example, home users, are unlikely to use LDAP or even know what it means
  - Administrators in large organizations are more likely to be familiar with it

LDAP 7

#### LDAP schemas

- A schema is meta-information:
  - Often written in the syntax of the thing it describes
- Example:
  - A database schema describes the structure of a database:
  - Names of tables
  - Names and types of columns within each table
- LDAP uses schemas:
  - You can define an LDAP schema for the information you want to store
  - The schema syntax is a bit obscure and outside the scope of this course

#### LDAP and databases

- LDAP and databases have some characteristics in common:
  - They can perform searches quickly
  - They have extensible schemas
- However, there are some differences:
  - LDAP assumes that reads are much more frequent than updates
    - In contrast, a database assumes that reads and updates occur with similar frequency
  - LDAP does not support transactions
- However, remember that LDAP is an on-the-wire protocol
  - An LDAP server can use any technology it wants to store its data
  - It might use text files
  - It might use a database
     (but it won't expose the database's transaction capability to clients)

LDAP 9

#### Summary

- LDAP = Lightweight Directory Access Protocol
- LDAP is useful when you have *several* multi-user systems
  - Use LDAP to centralize directory information  $\rightarrow$  easier administration
- LDAP is relevant to security because:
  - An X509 certificate contains an LDAP distinguished name
  - LDAP can be used to centralize usernames, passwords, public key certificates and user → role mappings

# **Organization of Data in LDAP**



# CiaranMcHale.com Complexity explained simply

1

#### License

Copyright © 2008 Ciaran McHale.

Permission is hereby granted, free of charge, to any person obtaining a copy of this training course and associated documentation files (the "Training Course"), to deal in the Training Course without restriction, including without limitation the rights to use, copy, modify, merge, publish, distribute, sublicense, and/or sell copies of the Training Course, and to permit persons to whom the Training Course is furnished to do so, subject to the following conditions:

The above copyright notice and this permission notice shall be included in all copies or substantial portions of the Training Course.

THE TRAINING COURSE IS PROVIDED "AS IS", WITHOUT WARRANTY OF ANY KIND, EXPRESS OR IMPLIED, INCLUDING BUT NOT LIMITED TO THE WARRANTIES OF MERCHANTABILITY, FITNESS FOR A PARTICULAR PURPOSE AND NONINFRINGEMENT. IN NO EVENT SHALL THE AUTHORS OR COPYRIGHT HOLDERS BE LIABLE FOR ANY CLAIM, DAMAGES OR OTHER LIABILITY, WHETHER IN AN ACTION OF CONTRACT, TORT OR OTHERWISE, ARISING FROM, OUT OF OR IN CONNECTION WITH THE TRAINING COURSE OR THE USE OR OTHER DEALINGS IN THE TRAINING COURSE.

### **LDAP Directory Information Tree (DIT)**

- Data in an LDAF server is organized as a hierarchical tree
  - It is usually a tree, but alias entries can introduce cyclic loops
  - This tree is called an *LDAP Directory Information Tree* (DIT)
  - Often, directory information tree is abbreviated to directory tree
- Each entry in the tree can be uniquely addressed by its distinguished name (DN):
  - Conceptually similar to /path/to/a/unix/file or C:\path\to\a\windows\file
  - However, there are differences:
    - The separator at each level is a comma (",") rather than "/" or "\"
    - Within a level, there is name=value instead of just name
    - A distinguished name is written with the most significant piece first, like in a postal address
  - Example of a distinguished name:
     cn=John Smith,ou=staff,dc=example,dc=com

Organization of Data in LDAP

3

#### **Attribute names**

- Let's consider that example of a distinguished name: cn=John Smith,ou=staff,dc=example,dc=com
- What are "cn", "ou" and "dc"?
  - They are names of attributes
     (similar to Java fields or C++ instance variables)
  - What follows "=" is the value of the specified attribute
- Many attributes have confusingly short names. Examples:
  - cn = common name
  - sn = surname
  - ou = organizational unit
  - dc = domain component, that is, a component in a DNS domain name
- Attribute names are not case sensitive
  - Example: "CN", "cn", "cN" and "Cn" are equivalent

### Entries, objectClasses and attributes

- Each entry in an LDAP server is an object
  - An entry (object) can contain many attribute-name=value pairs
  - The *objectClass* attribute specifies the entry's class (that is, its type)
- Each objectClass is defined in an LDAP schema:
  - The LDAP schema language supports single inheritance for classes
  - The definition of an objectClass specifies which attributes are optional and which are mandatory
- The schema definition of an attribute specifies if it can have one value or multiple values:
  - Example of an attribute that has multiple values: telephoneNumber: +1 555 967-1432

telephoneNumber: +1 555 967-5634

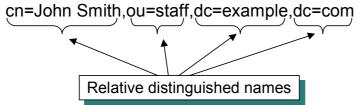
- An entry can have multiple values for its objectClass attribute

Organization of Data in LDAP

5

### Relative distinguished name (RDN)

- A relative distinguished name (RDN) is a attribute-name=value that identifies an entry at one level in the hierarchy
- An an example, consider the following distinguished name:



- An LDAP schema does not specify that a particular attribute must be used in the RDN
  - Instead, you can use whatever attribute-name=value you prefer (as long as it uniquely identifies one entry)
  - If needed for uniqueness, you can use a "+" separated list of attributename=value
  - Example: cn=John Smith+telephoneNumber= +1 555 967-1432

#### **LDIF Data**

- An LDAP server:
  - May store data in whatever format it wants: text files, relational database, ...
  - Must be able to import and export data in LDIF format
- LDIF = LDAP Interchange Format
  - It is a text-file format
- There are typically two ways to enter data into an LDAP server:
  - Use a (proprietary or open-source) GUI client that uses the LDAP protocol
  - Use an LDIF file
- Many administrators prefer using LDIF files instead of GUIs

Organization of Data in LDAP

7

#### **Example LDIF data**

```
dn: uid=jsmith,ou=Marketing,dc=example,dc=com
```

objectClass: top
objectClass: person

objectClass: organizationalPerson

objectClass: inetOrgPerson

uid: jsmith
cn: John Smith
ou: Marketing

# rest of entry deleted for brevity

#### Notes:

- Comments lines start with a hash sign ("#")
- Blank lines are used to separate entries
- Attributes are specified as *attribute-name* followed by a colon (":") and a space, and then the *value*
- The *dn* (distinguished name) pseudo-attribute specifies the entry's location within the directory tree

# Suggested reading

- An incomplete but informative online LDAP manual: http://www.zytrax.com/books/ldap
- The following book:

LDAP System Administration by Gerald Carter. O'Reilly, 2003

- Gives an overview of LDAP
- Explains how to install and administer OpenLDAP (an open-source implementation)

Organization of Data in LDAP

9